Dear Valencia Groves Homeowner,

Here you will find the approved color schemes for our community. This page is to help you understand how to use the color schemes and the submittal process. Let us be the first to say congratulations on repainting and thank you for making your home and our community a beautiful place to live.

Step 1: Pick your paint colors.

Main Color Scheme- Each color scheme has three listed colors. You must use at least two of these colors and one accent color. You may of course use all three main colors, but a minimum of two is required. These colors are interchangeable and may be used on the stucco body, pop-outs, fascia, & garage doors.

*Please be advised that color matching your home from the old paint may result in having to repaint your home. Paint colors change after being exposed to the elements. If you have an old color scheme and wish to stay with that color, please call the property manager to get the correct color.

Accent Colors- The darker accent colors are located on the last two pages of the book, or last pages as you scroll on the web page. You will know them because they say "accent colors" in the bottom right corner of the sample boards. Accent colors may be used for the *entry door*, *shutters*, & *wrought iron*. They may also be used on the fascia and/or the garage door.

Things to consider- Please remember the other elements on your home such as your roof and decorative rock when considering new paint schemes. Each color scheme has a "roof limitations" square in the bottom right hand corner of the page. This will tell you what color schemes are not recommended for your roof color.


Paint Supplier- All colors specified are from Dunn Edwards. You may choose to go with a different paint supplier, but will need to give them the name of the approved paint color, in addition to get the correct color you will need to tell them it's from Dunn Edwards. Dunn Edwards has our color schemes on file in store and on their website for your convenience.

Need Help?- If you should find that you need a little help with this process, we've got you covered. Valencia Groves is contracted with a color specialist. If you wish to use her services she will come and help you personally pick out the color scheme that will go well with your home. Her fee is \$85 and you will need to contact the property manager to set up an appointment. Dunn Edwards also has a color specialist in most locations that is free, all you have to do is set up an appointment.

Step 2: Submit a Design Review Application.

<u>Online process-</u> Follow <u>this link</u> to the vision website. You don't even have to sign in. See the large blue button on the center of the page that reads, "File your architectural request online!". Click the button and follow the prompts and submit. You may start painting after approval.

Stucco Body, Pop-outs, Fascia, Garage Door. You must use at least 2 colors plus the accent color.



Accent Color for Entry Door, Shutters and Wrought Iron to be selected from approved colors

Accent color may be used on Fascia and/or Garage Door




© March 2021

Valencia Groves





Stucco Body, Pop-outs, Fascia, Garage Door. You must use at least 2 colors plus the accent color.



Accent Color for Entry Door, Shutters and Wrought Iron to be selected from approved colors

Accent color may be used on Fascia and/or Garage Door




© March 2021

Valencia Groves



Stucco Body, Pop-outs, Fascia, Garage Door. You must use at least 2 colors plus the accent color.



Accent Color for Entry Door, Shutters and Wrought Iron to be selected from approved colors

Accent color may be used on Fascia and/or Garage Door



© March 2021

Valencia Groves





Not recommended for roof: Flat Smooth 3233

Stucco Body, Pop-outs, Fascia, Garage Door. You must use at least 2 colors plus the accent color.



Accent Color for Entry Door, Shutters and Wrought Iron to be selected from approved colors

Accent color may be used on Fascia and/or Garage Door

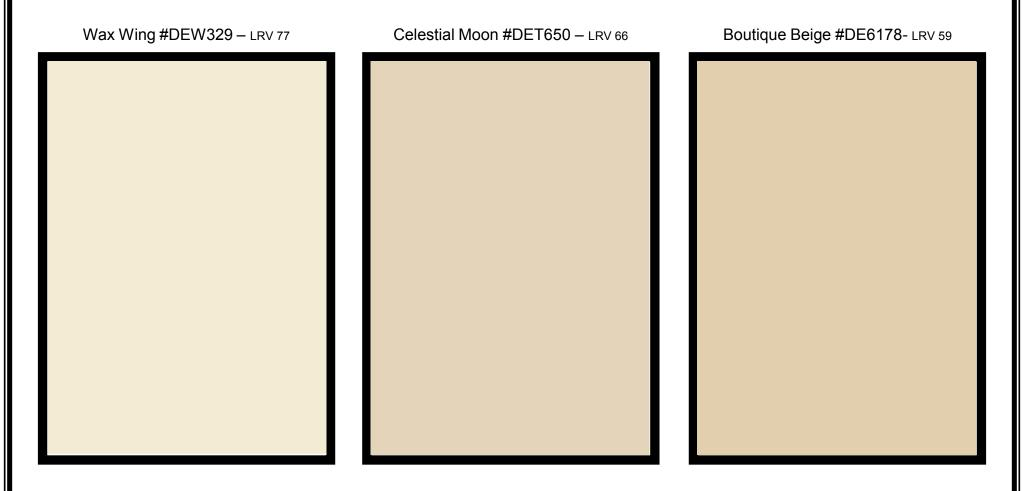


© March 2021

Valencia Groves



Stucco Body, Pop-outs, Fascia, Garage Door. You must use at least 2 colors plus the accent color.



Accent Color for Entry Door, Shutters and Wrought Iron to be selected from approved colors

Accent color may be used on Fascia and/or Garage Door



© March 2021


Valencia Groves

Exterior Color Scheme



Not recommended for roofs: Barrel 0772 & 7694

Stucco Body, Pop-outs, Fascia, Garage Door. You must use at least 2 colors plus the accent color.



Accent Color for Entry Door, Shutters and Wrought Iron to be selected from approved colors

Accent color may be used on Fascia and/or Garage Door



© March 2021

Valencia Groves



Stucco Body, Pop-outs, Fascia, Garage Door. You must use at least 2 colors plus the accent color.



Accent Color for Entry Door, Shutters and Wrought Iron to be selected from approved colors

Accent color may be used on Fascia and/or Garage Door



© March 2021

Valencia Groves



Stucco Body, Pop-outs, Fascia, Garage Door. You must use at least 2 colors plus the accent color.



Accent Color for Entry Door, Shutters and Wrought Iron to be selected from approved colors

Accent color may be used on Fascia and/or Garage Door



© March 2021

Valencia Groves

Exterior Color Scheme



Stucco Body, Pop-outs, Fascia, Garage Door. You must use at least 2 colors plus the accent color.



Accent Color for Entry Door, Shutters and Wrought Iron to be selected from approved colors

Accent color may be used on Fascia and/or Garage Door



© March 2021

Valencia Groves

Exterior Color Scheme

Stucco Body, Pop-outs, Fascia, Garage Door. You must use at least 2 colors plus the accent color.



Accent Color for Entry Door, Shutters and Wrought Iron to be selected from approved colors

Accent color may be used on Fascia and/or Garage Door

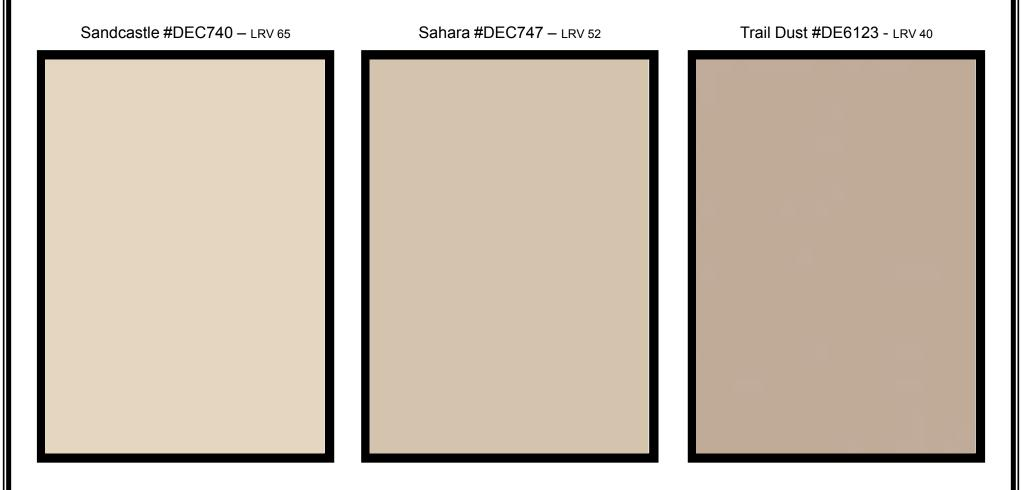


© March 2021

Valencia Groves

Exterior Color Scheme

Stucco Body, Pop-outs, Fascia, Garage Door. You must use at least 2 colors plus the accent color.



Accent Color for Entry Door, Shutters and Wrought Iron to be selected from approved colors

Accent color may be used on Fascia and/or Garage Door



© March 2021

Valencia Groves

Exterior Color Scheme

Stucco Body, Pop-outs, Fascia, Garage Door. You must use at least 2 colors plus the accent color.



Accent Color for Entry Door, Shutters and Wrought Iron to be selected from approved colors

Accent color may be used on Fascia and/or Garage Door



© March 2021

Valencia Groves



Not recommended for roofs: Barrel 0772 & 7694

All colors are available for all schemes Entry Door, Shutters and Wrought iron. May be used on Fascia and/or Garage Door Black Bean #DE6385 - LRV 7 Iron Fixture #DE6384 - LRV 10 **A1 A2** Weathered Brown #DEC756 - LRV 8 Black Walnut #DE6063 - LRV 8 **A3 A4** © March 2021 **Valencia Groves Accent Colors**

All colors are available for all schemes Entry Door, Shutters and Wrought iron. May be used on Fascia and/or Garage Door Boat Anchor #DE6377 - LRV 14 Bannister Brown #DE6069 - LRV 15 **A5 A6** Cocoa Powder #DET631 - LRV 15 Carved Wood #DE6125 - LRV 20 **A7 A8** © March 2021 **Valencia Groves Accent Colors**