WOODLAND PARK: MASTER PLAN (*DRAFT)





Woodland Park Master Plan : Draft 1

Woodland Park Master Plan : Draft 1 does not contain all areas and elements proposed or to be proposed throughout specific or general areas throughout the entire property. All other sections of the community and there respected goals/objectives will be carried out in further draft productions until the entire scope has been fulfilled. Draft 1 proposes the renovation of the north and south lots/sections that are directly on 32nd st, as more attention and/or elements are considered in the two lots/sections. Draft 1 also highlights the renovation of the interior pool area that consists of implementing a shaded structure in the years to come. In addition, Draft 1 underlines different curbing/edging options to be selected and implemented throughout the entire community.

Disclaimer

The Fine Print:

Ownership of Work Product:

All Intellectual Property prepared, developed, conceived, or delivered as part of, or in connection with, the Services (whether before or after the Effective Date) and all tangible embodiments or reproductions thereof, will be considered "Work Product". BrightView shall have exclusive title and ownership rights, including all Intellectual Property rights, throughout the world in all Work Product. To the extent that exclusive title and/or ownership rights may not originally vest BrightView as contemplated herein, the Client, at no charge for any reasonable assistance required, hereby irrevocably assigns all rights, in the Work Product.

All uses of any trademarks, service marks and trade names in the Work Product or in the performance of the Services, and the goodwill associated therewith, whether by Client or third parties, inures, and will inure to the benefit of BrightView.

Use of Documents:

None of the documents required for this project shall become the property of the Client. Documents furnished by BrightView are expressly for use on this project and may not be used by the Client on other projects, or for additions to this project by other contractors or vendors. Plans furnished for the project may not be reproduced, changed, or copied in any form, nor may they be assigned to a third party without first obtaining the written permission and consent of BrightView.


Confidential Information

Client and client related entities shall hold any information concerning BrightView's or BrightView related parties proposed or pending business activities, or any other information concerning BrightView or its related parties, disclosed to, or uncovered, overheard, or otherwise received, or produced, by Client and Client Related Parties, in absolute and strict confidence. Client will not disclose, or permit any Client Related Party to disclose, such information to any person or entity without the prior written consent of BrightView (which BrightView may withhold in its discretion) (the "Confidential Information"). Unless BrightView expressly acknowledges to the contrary in writing, all information obtained by Client related entities pursuant to this Agreement will be presumed to be Confidential Information and will be so treated by Client and Client related entities. Client agrees that such Confidential Information will be used for no purpose other than for performing the Services under this Agreement. Upon completion of the Services or the request of BrightView, whichever is earlier, such Confidential Information will be returned to BrightView. Client BrightView, without BrightView's prior written approval (which approval BrightView may withhold in its discretion), refer to BrightView, by name or otherwise, in any advertising, press release, client lists or other promotional or marketing materials.

Indemnification:

Client agrees to defend, indemnify and hold BrightView, its parent subsidiaries and affiliates and each of their respective officers, directors, employees, agents, successors and assigns harmless from and against all costs, fines, penalties, losses and liabilities (including reasonable legal fees and disbursements, and costs of investigation, litigation, settlement, judgment, interest and penalties) arising as a result of or in connection with any third party claim, action or proceeding arising out or resulting from any intentional disclosure of any confidential information furnished to client from the performance of this Agreement. Consultant will obtain the prior written approval of BrightView before entering into any settlement of such claim or ceasing to defend against such claim.





GOALS AND OBJECTIVES

- Remove turf that is next to structures, walls, utilities, as well as under trees and in areas where growing is limited. Regrade areas adjacent to structures or walls to improve drainage when required. Remove turf to improve structural stability and overall tree health, and to reduce the community's water consumption.

-Utilize all healthy or deemed appropriate trees and shrubs throughout the community. Remove existing plant material if there is evident health decline or is past its life expectancy, or if plant material poses as a hazard to structures and/or walls.

- Improve curb appeal by preserving grass along 32nd st. and Coolidge st, while also establishing an lighted community monument sign along 32nd st.
- Provide a curb/edge material that will be coherent throughout the community
- Provide an revised community plant list
- Provide a shaded seated option for pool area and updated landscape design

MASTER PLAN / GOALS AND OBJECTIVES





The following renders show a potential community monument sign that has been installed at the corner of 32nd st and Coolidge st (top), and at the entrance on 32nd st.

Due to existing site utilities at the corner of 32nd st and Coolidge st, we are limiting the height of the community sign to 3' tall in order to adhere to sight-visibility guidelines.

(Determining the community monument signs final location will help dictate sign construction and layout. Materials proposed in the rendering are not final and may not properly illustrate the scale, color, or texture of the finished product.)





NOTE : As removing turf along buildings is a key objective in Woodland Parks Master Plan, a selected edging/curbing will need to be installed not only in newly proposed areas, but for existing areas that are preserved in plan as well.

EDGING / CURBING

POURED CONCRETE CURBING

- A goal of Woodland Park Master Plan is to determine and implement a common edging/curbing throughout all areas of the community.

- By and large, poured concrete curbing proves to be the most time and cost effective material for edging.


- Brick, or metal/steel edging proves to be efficient in defining or creating spaces, but with the added materials these options tend to be more expensive than the described concrete curbing.

(Proposed idea for existing edging/curbing removal :

- Remove and preserve all existing red-brick curbing to be retrofitted into walkway circle outside of the pool area entrance gate see page. 14 for example)



POURED CONCRETE CURBING







METAL / STEEL EDGING

BRICK



NOTE : As there are gutter drains along several areas of each unit or block, providing an basin/swale for storm water to collect is important for reducing or removing the potential for water to pool or collect along structures or walls



NOTE : View from Coolidge st : By limiting turf to be along the sidewalk of Coolidge st., we are able to create a modest entryway that provides the opportunity for an entry gate to be installed. (t.b.t.)
















NOTE : By re-purposing the existing red-brick edging found throughout the community it not only reduces waste, but it gives the clubhouse entrance an characteristic that respects the architecture of the community.



POOL AREA UPGRADE OVERVIEW


- Provide a shaded seating option which may be incorporated in years to come


ELEMENTS:

- Determine space for pergola, gazebo, shade-sail, or other shaded structure to be placed (materials, sizing, are t.b.t.)
Update existing landscape to improve visual impact of the pools backdrop
Install lighting around shaded structure with bistro lights and/or hanging down-

lights that utilize the branches of the adjacent olive trees

POOL AREA UPGRADE / SHADE STRUCTURE





Ρ

0

0

L

Α

R


Ε

Α

The following renders shows one idea on how the pool area can be redefined and transformed. By removing the center olive tree it allows space to install a shade structure that users can enjoy. Adding bistro lighting to the structure itself, or hanging down-lights onto the olive tree branches will simultaneously elevate the pools comfortability as well as its visual aesthetic. 



NOTE: To compliment the existing olive trees the updated landscape consists of trailing rosemary, medicinal aloe, and an to be determined vine that will be attached to the shade structure.



NOTE: As the furniture begins to wear and is need of replacement, consider implementing new styles, materials, or colors of outdoor furniture to the pool area to improve comfortability and to greatly enhance the visual impact on the entire pool area.



