

**SUBDIVISION: Belmont** 

LOCATION: Scottsdale, AZ, 85254

Scheme 1

DE6215 Wooden Peg
Trim
RL#570

DE6122 Dry Creek
Body/Pop Out
RL#501

Custom Color:

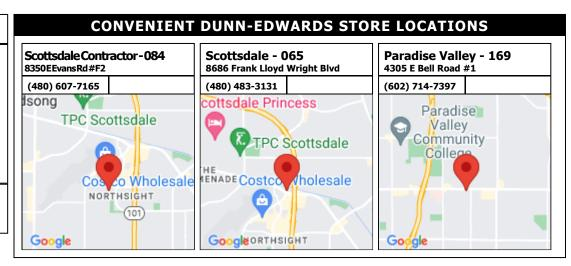
**NOTES TO HOMEOWNERS:** Colors have been updated to the nearest Perfect Palette color & may not be an exact match. These colors are not recommended for touch-ups; complete repaints only.

**COLOR DISCLAIMER:** These color chips are produced as accurately as possible; however, actual paint colors may vary from these samples and from batch to batch. Paint colors are affected by many factors, including lighting, age, type of finish, type of surface, and adjacent colors. Some colors may require more than one coat for complete coverage. If final color appearance and color matches are critical, paint should be sampled on the actual surface before full application. Application of the paint constitutes acceptance of the color. Dunn-Edwards assumes no responsibility for color after application.

#### **Discount\***

Provide this account number and save up to 37% off LIST PRICE on Dunn-Edwards manufactured paint products.

188531-000



**COLOR USE ADVISORY:** The color schemes presented are based on original color specifications approved by your community. Your community's color standards may have changed. Before undertaking your painting project, it is recommended that you seek approval of your color selections from the appropriate governing body for your community.

### (888) DE PAINT® dunnedwards.com





**SUBDIVISION: Belmont** 

LOCATION: Scottsdale, AZ, 85254

Scheme 2



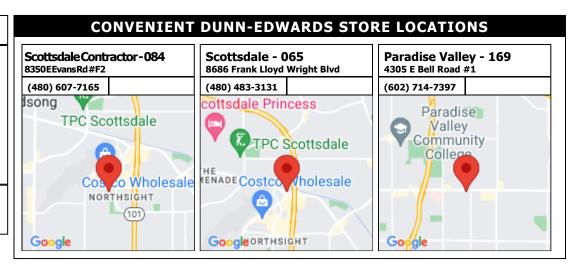
**NOTES TO HOMEOWNERS:** Colors have been updated to the nearest Perfect Palette color & may not be an exact match. These colors are not recommended for touch-ups; complete repaints only.

**COLOR DISCLAIMER:** These color chips are produced as accurately as possible; however, actual paint colors may vary from these samples and from batch to batch. Paint colors are affected by many factors, including lighting, age, type of finish, type of surface, and adjacent colors. Some colors may require more than one coat for complete coverage. If final color appearance and color matches are critical, paint should be sampled on the actual surface before full application. Application of the paint constitutes acceptance of the color. Dunn-Edwards assumes no responsibility for color after application.

#### **Discount\***

Provide this account number and save up to 37% off LIST PRICE on Dunn-Edwards manufactured paint products.

188531-000



**COLOR USE ADVISORY:** The color schemes presented are based on original color specifications approved by your community. Your community's color standards may have changed. Before undertaking your painting project, it is recommended that you seek approval of your color selections from the appropriate governing body for your community.

### (888) DE PAINT® dunnedwards.com





**SUBDIVISION: Belmont** 

LOCATION: Scottsdale, AZ, 85254

Scheme 3



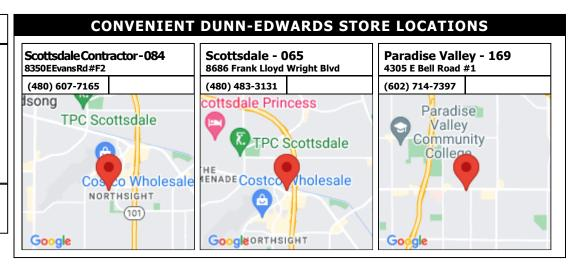
**NOTES TO HOMEOWNERS:** Colors have been updated to the nearest Perfect Palette color & may not be an exact match. These colors are not recommended for touch-ups; complete repaints only.

**COLOR DISCLAIMER:** These color chips are produced as accurately as possible; however, actual paint colors may vary from these samples and from batch to batch. Paint colors are affected by many factors, including lighting, age, type of finish, type of surface, and adjacent colors. Some colors may require more than one coat for complete coverage. If final color appearance and color matches are critical, paint should be sampled on the actual surface before full application. Application of the paint constitutes acceptance of the color. Dunn-Edwards assumes no responsibility for color after application.

#### **Discount\***

Provide this account number and save up to 37% off LIST PRICE on Dunn-Edwards manufactured paint products.

188531-000



**COLOR USE ADVISORY:** The color schemes presented are based on original color specifications approved by your community. Your community's color standards may have changed. Before undertaking your painting project, it is recommended that you seek approval of your color selections from the appropriate governing body for your community.

### (888) DE PAINT® dunnedwards.com





**SUBDIVISION: Belmont** 

LOCATION: Scottsdale, AZ, 85254

Scheme 4



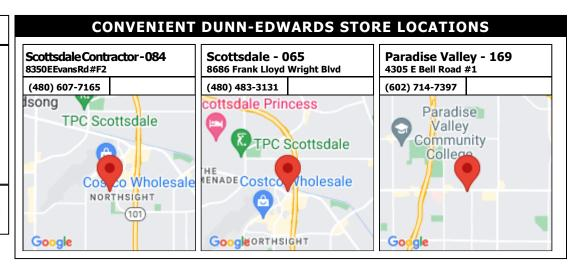
**NOTES TO HOMEOWNERS:** Colors have been updated to the nearest Perfect Palette color & may not be an exact match. These colors are not recommended for touch-ups; complete repaints only.

**COLOR DISCLAIMER:** These color chips are produced as accurately as possible; however, actual paint colors may vary from these samples and from batch to batch. Paint colors are affected by many factors, including lighting, age, type of finish, type of surface, and adjacent colors. Some colors may require more than one coat for complete coverage. If final color appearance and color matches are critical, paint should be sampled on the actual surface before full application. Application of the paint constitutes acceptance of the color. Dunn-Edwards assumes no responsibility for color after application.

#### **Discount\***

Provide this account number and save up to 37% off LIST PRICE on Dunn-Edwards manufactured paint products.

188531-000



**COLOR USE ADVISORY:** The color schemes presented are based on original color specifications approved by your community. Your community's color standards may have changed. Before undertaking your painting project, it is recommended that you seek approval of your color selections from the appropriate governing body for your community.

### (888) DE PAINT® dunnedwards.com

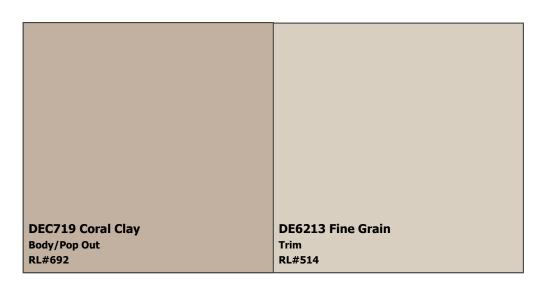




**SUBDIVISION: Belmont** 

LOCATION: Scottsdale, AZ, 85254

Scheme 5



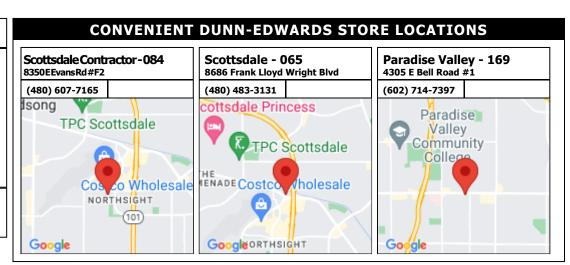
**NOTES TO HOMEOWNERS:** Colors have been updated to the nearest Perfect Palette color & may not be an exact match. These colors are not recommended for touch-ups; complete repaints only.

**COLOR DISCLAIMER:** These color chips are produced as accurately as possible; however, actual paint colors may vary from these samples and from batch to batch. Paint colors are affected by many factors, including lighting, age, type of finish, type of surface, and adjacent colors. Some colors may require more than one coat for complete coverage. If final color appearance and color matches are critical, paint should be sampled on the actual surface before full application. Application of the paint constitutes acceptance of the color. Dunn-Edwards assumes no responsibility for color after application.

#### **Discount\***

Provide this account number and save up to 37% off LIST PRICE on Dunn-Edwards manufactured paint products.

188531-000



**COLOR USE ADVISORY:** The color schemes presented are based on original color specifications approved by your community. Your community's color standards may have changed. Before undertaking your painting project, it is recommended that you seek approval of your color selections from the appropriate governing body for your community.

### (888) DE PAINT® dunnedwards.com





**SUBDIVISION: Belmont** 

LOCATION: Scottsdale, AZ, 85254

Scheme 6



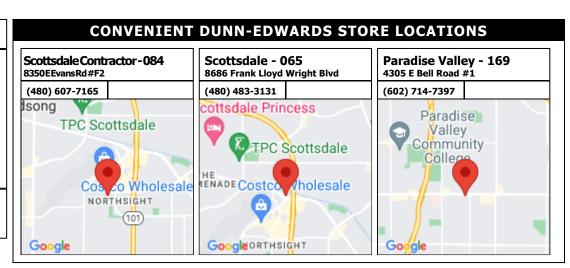
**NOTES TO HOMEOWNERS:** Colors have been updated to the nearest Perfect Palette color & may not be an exact match. These colors are not recommended for touch-ups; complete repaints only.

**COLOR DISCLAIMER:** These color chips are produced as accurately as possible; however, actual paint colors may vary from these samples and from batch to batch. Paint colors are affected by many factors, including lighting, age, type of finish, type of surface, and adjacent colors. Some colors may require more than one coat for complete coverage. If final color appearance and color matches are critical, paint should be sampled on the actual surface before full application. Application of the paint constitutes acceptance of the color. Dunn-Edwards assumes no responsibility for color after application.

#### **Discount\***

Provide this account number and save up to 37% off LIST PRICE on Dunn-Edwards manufactured paint products.

188531-000



**COLOR USE ADVISORY:** The color schemes presented are based on original color specifications approved by your community. Your community's color standards may have changed. Before undertaking your painting project, it is recommended that you seek approval of your color selections from the appropriate governing body for your community.

### (888) DE PAINT® dunnedwards.com

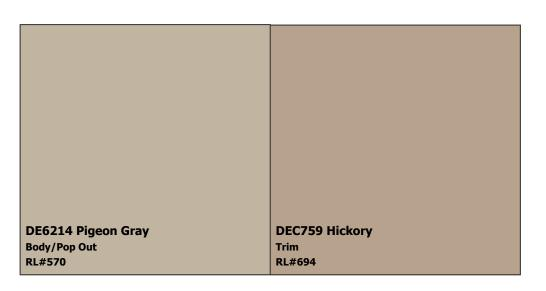




**SUBDIVISION: Belmont** 

LOCATION: Scottsdale, AZ, 85254

Scheme 7



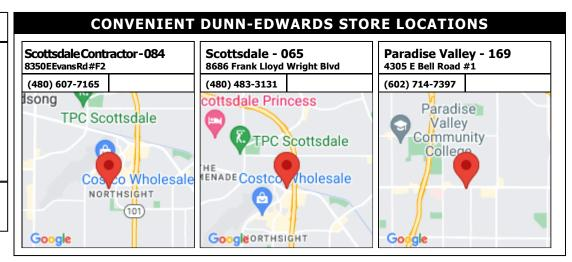
**NOTES TO HOMEOWNERS:** Colors have been updated to the nearest Perfect Palette color & may not be an exact match. These colors are not recommended for touch-ups; complete repaints only.

**COLOR DISCLAIMER:** These color chips are produced as accurately as possible; however, actual paint colors may vary from these samples and from batch to batch. Paint colors are affected by many factors, including lighting, age, type of finish, type of surface, and adjacent colors. Some colors may require more than one coat for complete coverage. If final color appearance and color matches are critical, paint should be sampled on the actual surface before full application. Application of the paint constitutes acceptance of the color. Dunn-Edwards assumes no responsibility for color after application.

#### **Discount\***

Provide this account number and save up to 37% off LIST PRICE on Dunn-Edwards manufactured paint products.

188531-000



**COLOR USE ADVISORY:** The color schemes presented are based on original color specifications approved by your community. Your community's color standards may have changed. Before undertaking your painting project, it is recommended that you seek approval of your color selections from the appropriate governing body for your community.

### (888) DE PAINT® dunnedwards.com





**SUBDIVISION: Belmont** 

LOCATION: Scottsdale, AZ, 85254

**Scheme 8** 



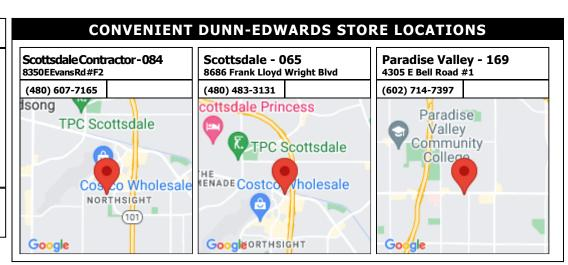
**NOTES TO HOMEOWNERS:** Colors have been updated to the nearest Perfect Palette color & may not be an exact match. These colors are not recommended for touch-ups; complete repaints only.

**COLOR DISCLAIMER:** These color chips are produced as accurately as possible; however, actual paint colors may vary from these samples and from batch to batch. Paint colors are affected by many factors, including lighting, age, type of finish, type of surface, and adjacent colors. Some colors may require more than one coat for complete coverage. If final color appearance and color matches are critical, paint should be sampled on the actual surface before full application. Application of the paint constitutes acceptance of the color. Dunn-Edwards assumes no responsibility for color after application.

#### **Discount\***

Provide this account number and save up to 37% off LIST PRICE on Dunn-Edwards manufactured paint products.

188531-000



**COLOR USE ADVISORY:** The color schemes presented are based on original color specifications approved by your community. Your community's color standards may have changed. Before undertaking your painting project, it is recommended that you seek approval of your color selections from the appropriate governing body for your community.

### (888) DE PAINT® dunnedwards.com





**SUBDIVISION: Belmont** 

LOCATION: Scottsdale, AZ, 85254

Scheme 9



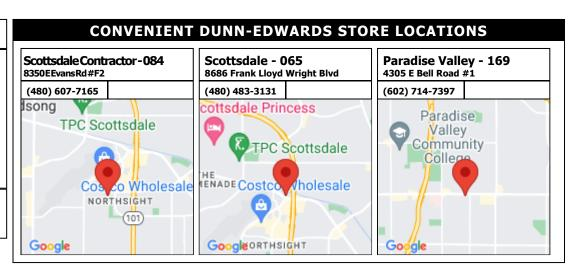
**NOTES TO HOMEOWNERS:** Body and Trim color may be reversed. Colors have been updated to the nearest Perfect Palette color & may not be an exact match. These colors are not recommended for touch-ups; complete repaints only.

**COLOR DISCLAIMER:** These color chips are produced as accurately as possible; however, actual paint colors may vary from these samples and from batch to batch. Paint colors are affected by many factors, including lighting, age, type of finish, type of surface, and adjacent colors. Some colors may require more than one coat for complete coverage. If final color appearance and color matches are critical, paint should be sampled on the actual surface before full application. Application of the paint constitutes acceptance of the color. Dunn-Edwards assumes no responsibility for color after application.

#### **Discount\***

Provide this account number and save up to 37% off LIST PRICE on Dunn-Edwards manufactured paint products.

188531-000



**COLOR USE ADVISORY:** The color schemes presented are based on original color specifications approved by your community. Your community's color standards may have changed. Before undertaking your painting project, it is recommended that you seek approval of your color selections from the appropriate governing body for your community.

### (888) DE PAINT® dunnedwards.com





**SUBDIVISION: Belmont** 

LOCATION: Scottsdale, AZ, 85254

Scheme 10



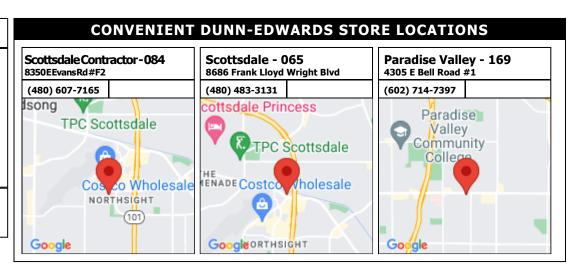
**NOTES TO HOMEOWNERS:** Body and Trim color bay be reversed. Colors have been updated to the nearest Perfect Palette color & may not be an exact match. These colors are not recommended for touch-ups; complete repaints only.

**COLOR DISCLAIMER:** These color chips are produced as accurately as possible; however, actual paint colors may vary from these samples and from batch to batch. Paint colors are affected by many factors, including lighting, age, type of finish, type of surface, and adjacent colors. Some colors may require more than one coat for complete coverage. If final color appearance and color matches are critical, paint should be sampled on the actual surface before full application. Application of the paint constitutes acceptance of the color. Dunn-Edwards assumes no responsibility for color after application.

#### **Discount\***

Provide this account number and save up to 37% off LIST PRICE on Dunn-Edwards manufactured paint products.

188531-000



**COLOR USE ADVISORY:** The color schemes presented are based on original color specifications approved by your community. Your community's color standards may have changed. Before undertaking your painting project, it is recommended that you seek approval of your color selections from the appropriate governing body for your community.

### (888) DE PAINT® dunnedwards.com





**SUBDIVISION: Belmont** 

LOCATION: Scottsdale, AZ, 85254

Scheme 11




**NOTES TO HOMEOWNERS:** Body and Trim color may be reversed. Colors have been updated to the nearest Perfect Palette color & may not be an exact match. These colors are not recommended for touch-ups; complete repaints only.

**COLOR DISCLAIMER:** These color chips are produced as accurately as possible; however, actual paint colors may vary from these samples and from batch to batch. Paint colors are affected by many factors, including lighting, age, type of finish, type of surface, and adjacent colors. Some colors may require more than one coat for complete coverage. If final color appearance and color matches are critical, paint should be sampled on the actual surface before full application. Application of the paint constitutes acceptance of the color. Dunn-Edwards assumes no responsibility for color after application.

#### **Discount\***

Provide this account number and save up to 37% off LIST PRICE on Dunn-Edwards manufactured paint products.

188531-000



**COLOR USE ADVISORY:** The color schemes presented are based on original color specifications approved by your community. Your community's color standards may have changed. Before undertaking your painting project, it is recommended that you seek approval of your color selections from the appropriate governing body for your community.

### (888) DE PAINT® dunnedwards.com





**SUBDIVISION: Belmont** 

LOCATION: Scottsdale, AZ, 85254

Scheme 12



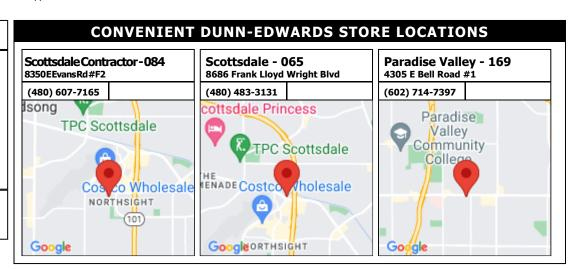
**NOTES TO HOMEOWNERS:** Body and Trim color may be reversed. Colors have been updated to the nearest Perfect Palette color & may not be an exact match. These colors are not recommended for touch-ups; complete repaints only.

**COLOR DISCLAIMER:** These color chips are produced as accurately as possible; however, actual paint colors may vary from these samples and from batch to batch. Paint colors are affected by many factors, including lighting, age, type of finish, type of surface, and adjacent colors. Some colors may require more than one coat for complete coverage. If final color appearance and color matches are critical, paint should be sampled on the actual surface before full application. Application of the paint constitutes acceptance of the color. Dunn-Edwards assumes no responsibility for color after application.

#### **Discount\***

Provide this account number and save up to 37% off LIST PRICE on Dunn-Edwards manufactured paint products.

188531-000



**COLOR USE ADVISORY:** The color schemes presented are based on original color specifications approved by your community. Your community's color standards may have changed. Before undertaking your painting project, it is recommended that you seek approval of your color selections from the appropriate governing body for your community.

### (888) DE PAINT® dunnedwards.com

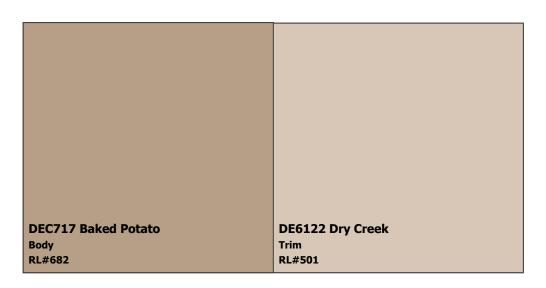




**SUBDIVISION: Belmont** 

LOCATION: Scottsdale, AZ, 85254

Scheme 13



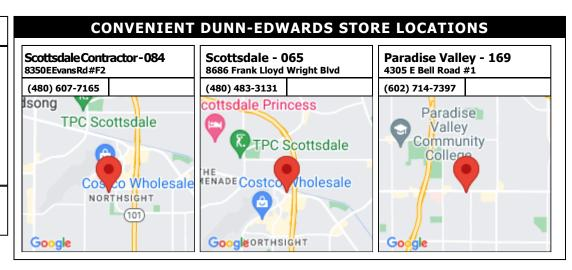
**NOTES TO HOMEOWNERS:** Body and Trim may be reversed. Colors have been updated to the nearest Perfect Palette color & may not be an exact match. These colors are not recommended for touch-ups; complete repaints only.

**COLOR DISCLAIMER:** These color chips are produced as accurately as possible; however, actual paint colors may vary from these samples and from batch to batch. Paint colors are affected by many factors, including lighting, age, type of finish, type of surface, and adjacent colors. Some colors may require more than one coat for complete coverage. If final color appearance and color matches are critical, paint should be sampled on the actual surface before full application. Application of the paint constitutes acceptance of the color. Dunn-Edwards assumes no responsibility for color after application.

#### **Discount\***

Provide this account number and save up to 37% off LIST PRICE on Dunn-Edwards manufactured paint products.

188531-000



**COLOR USE ADVISORY:** The color schemes presented are based on original color specifications approved by your community. Your community's color standards may have changed. Before undertaking your painting project, it is recommended that you seek approval of your color selections from the appropriate governing body for your community.

### (888) DE PAINT® dunnedwards.com






**SUBDIVISION: Belmont** 

LOCATION: Scottsdale, AZ, 85254

Scheme 14




**NOTES TO HOMEOWNERS:** Body and Trim color may be reversed. Colors have been updated to the nearest Perfect Palette color & may not be an exact match. These colors are not recommended for touch-ups; complete repaints only.

**COLOR DISCLAIMER:** These color chips are produced as accurately as possible; however, actual paint colors may vary from these samples and from batch to batch. Paint colors are affected by many factors, including lighting, age, type of finish, type of surface, and adjacent colors. Some colors may require more than one coat for complete coverage. If final color appearance and color matches are critical, paint should be sampled on the actual surface before full application. Application of the paint constitutes acceptance of the color. Dunn-Edwards assumes no responsibility for color after application.

#### **Discount\***

Provide this account number and save up to 37% off LIST PRICE on Dunn-Edwards manufactured paint products.

188531-000



**COLOR USE ADVISORY:** The color schemes presented are based on original color specifications approved by your community. Your community's color standards may have changed. Before undertaking your painting project, it is recommended that you seek approval of your color selections from the appropriate governing body for your community.

### (888) DE PAINT® dunnedwards.com





**SUBDIVISION: Belmont** 

LOCATION: Scottsdale, AZ, 85254

Scheme 15



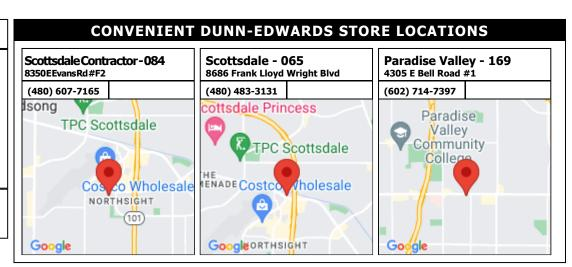
**NOTES TO HOMEOWNERS:** Body and Trim color may be reversed. Colors have been updated to the nearest Perfect Palette color & may not be an exact match. These colors are not recommended for touch-ups; complete repaints only.

**COLOR DISCLAIMER:** These color chips are produced as accurately as possible; however, actual paint colors may vary from these samples and from batch to batch. Paint colors are affected by many factors, including lighting, age, type of finish, type of surface, and adjacent colors. Some colors may require more than one coat for complete coverage. If final color appearance and color matches are critical, paint should be sampled on the actual surface before full application. Application of the paint constitutes acceptance of the color. Dunn-Edwards assumes no responsibility for color after application.

#### **Discount\***

Provide this account number and save up to 37% off LIST PRICE on Dunn-Edwards manufactured paint products.

188531-000



**COLOR USE ADVISORY:** The color schemes presented are based on original color specifications approved by your community. Your community's color standards may have changed. Before undertaking your painting project, it is recommended that you seek approval of your color selections from the appropriate governing body for your community.

### (888) DE PAINT® dunnedwards.com





**SUBDIVISION: Belmont** 

LOCATION: Scottsdale, AZ, 85254

Scheme 16



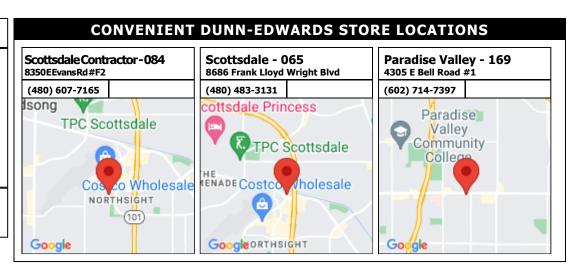
**NOTES TO HOMEOWNERS:** Body and Trim color may be reversed. Colors have been updated to the nearest Perfect Palette color & may not be an exact match. These colors are not recommended for touch-ups; complete repaints only.

**COLOR DISCLAIMER:** These color chips are produced as accurately as possible; however, actual paint colors may vary from these samples and from batch to batch. Paint colors are affected by many factors, including lighting, age, type of finish, type of surface, and adjacent colors. Some colors may require more than one coat for complete coverage. If final color appearance and color matches are critical, paint should be sampled on the actual surface before full application. Application of the paint constitutes acceptance of the color. Dunn-Edwards assumes no responsibility for color after application.

#### **Discount\***

Provide this account number and save up to 37% off LIST PRICE on Dunn-Edwards manufactured paint products.

188531-000



**COLOR USE ADVISORY:** The color schemes presented are based on original color specifications approved by your community. Your community's color standards may have changed. Before undertaking your painting project, it is recommended that you seek approval of your color selections from the appropriate governing body for your community.

### (888) DE PAINT® dunnedwards.com






**SUBDIVISION: Belmont** 

LOCATION: Scottsdale, AZ, 85254

Scheme 17



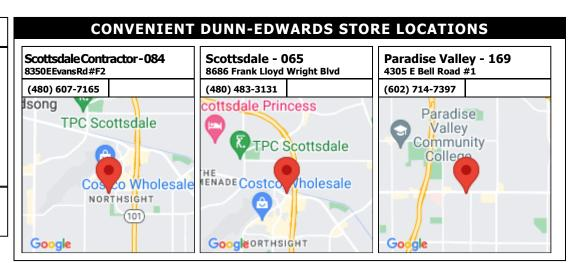
**NOTES TO HOMEOWNERS:** Body and Trim color may be reversed. Colors have been updated to the nearest Perfect Palette color & may not be an exact match. These colors are not recommended for touch-ups; complete repaints only.

**COLOR DISCLAIMER:** These color chips are produced as accurately as possible; however, actual paint colors may vary from these samples and from batch to batch. Paint colors are affected by many factors, including lighting, age, type of finish, type of surface, and adjacent colors. Some colors may require more than one coat for complete coverage. If final color appearance and color matches are critical, paint should be sampled on the actual surface before full application. Application of the paint constitutes acceptance of the color. Dunn-Edwards assumes no responsibility for color after application.

#### **Discount\***

Provide this account number and save up to 37% off LIST PRICE on Dunn-Edwards manufactured paint products.

188531-000



**COLOR USE ADVISORY:** The color schemes presented are based on original color specifications approved by your community. Your community's color standards may have changed. Before undertaking your painting project, it is recommended that you seek approval of your color selections from the appropriate governing body for your community.

### (888) DE PAINT® dunnedwards.com

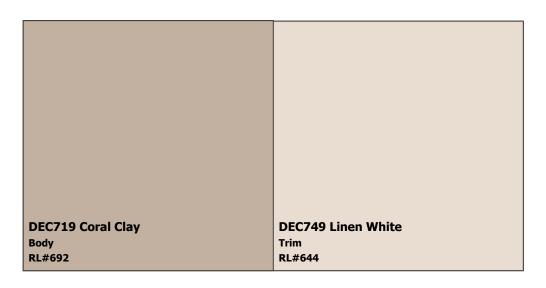




**SUBDIVISION: Belmont** 

LOCATION: Scottsdale, AZ, 85254

Scheme 18




**NOTES TO HOMEOWNERS:** Body and Trim color may be reversed. Colors have been updated to the nearest Perfect Palette color & may not be an exact match. These colors are not recommended for touch-ups; complete repaints only.

**COLOR DISCLAIMER:** These color chips are produced as accurately as possible; however, actual paint colors may vary from these samples and from batch to batch. Paint colors are affected by many factors, including lighting, age, type of finish, type of surface, and adjacent colors. Some colors may require more than one coat for complete coverage. If final color appearance and color matches are critical, paint should be sampled on the actual surface before full application. Application of the paint constitutes acceptance of the color. Dunn-Edwards assumes no responsibility for color after application.

#### **Discount\***

Provide this account number and save up to 37% off LIST PRICE on Dunn-Edwards manufactured paint products.

188531-000



**COLOR USE ADVISORY:** The color schemes presented are based on original color specifications approved by your community. Your community's color standards may have changed. Before undertaking your painting project, it is recommended that you seek approval of your color selections from the appropriate governing body for your community.

### (888) DE PAINT® dunnedwards.com

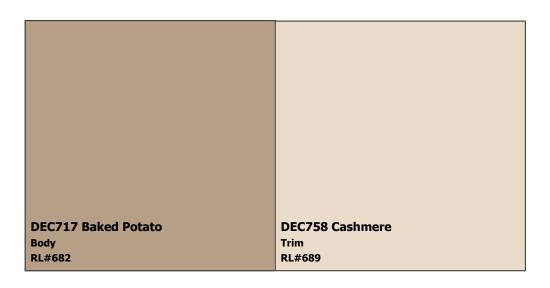




**SUBDIVISION: Belmont** 

LOCATION: Scottsdale, AZ, 85254

Scheme 19



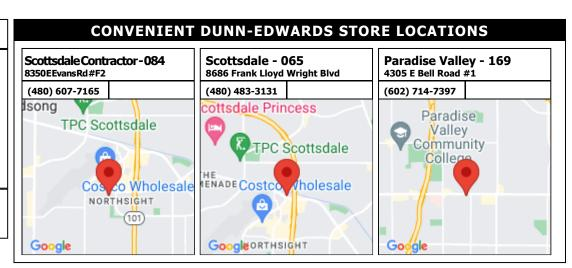
**NOTES TO HOMEOWNERS:** Body and Trim color may be reversed. Colors have been updated to the nearest Perfect Palette color & may not be an exact match. These colors are not recommended for touch-ups; complete repaints only.

**COLOR DISCLAIMER:** These color chips are produced as accurately as possible; however, actual paint colors may vary from these samples and from batch to batch. Paint colors are affected by many factors, including lighting, age, type of finish, type of surface, and adjacent colors. Some colors may require more than one coat for complete coverage. If final color appearance and color matches are critical, paint should be sampled on the actual surface before full application. Application of the paint constitutes acceptance of the color. Dunn-Edwards assumes no responsibility for color after application.

#### **Discount\***

Provide this account number and save up to 37% off LIST PRICE on Dunn-Edwards manufactured paint products.

188531-000



**COLOR USE ADVISORY:** The color schemes presented are based on original color specifications approved by your community. Your community's color standards may have changed. Before undertaking your painting project, it is recommended that you seek approval of your color selections from the appropriate governing body for your community.

### (888) DE PAINT® dunnedwards.com

